BHAVAN VIDYALAYA JUNIOR







"Summer Tíme" Is a kíd's PARADISE. It's a tíme for Popsícles, Playground, Pool splash & Gíggles and Smíles.

Name -<u>CLASS - PRE-NURSERY</u> <u>(SESSION- 2024-25)</u> Dear Parents,

"Let this summer be a memorable one for your child by involving them in various activities full of FUN & FROLIC."

HOLIDAY ASSIGNMENT: -

1. ENGLISH

- Learn oral a to z.
- The video link is shared for your reference. https://youtu.be/neltURLvyIQ https://youtu.be/lhX064AiyGg

2. <u>MATHS</u>


• Learn oral 1 to 20.

3. <u>RHYMES</u>

• Revise the Rhymes of the first two themes (Both English & Hindi) mentioned in the "Rhymes & Conversation" book.


4. <u>G.K.</u>

- Revise the conversation questions of the first two themes mentioned in the "Rhymes & Conversation" book.
- 5. <u>ACTIVITIES</u> Do the following activities as per the instructions given below.
- a) **Strokes** Make Stroke patterns using beads/buttons/pulses/grains etc. or stroke cut-outs or stroke bookmarks. (sample given below)





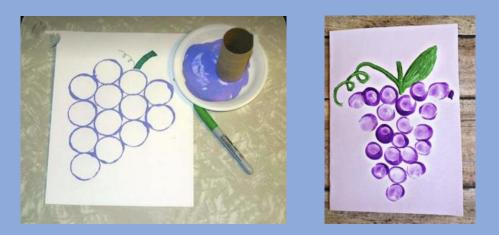
CUT-OUTS



b) Colours- Make one sheet each, by pasting "Green and Blue" colour objects respectively. You can use old magazines, and newspapers for the pictures.



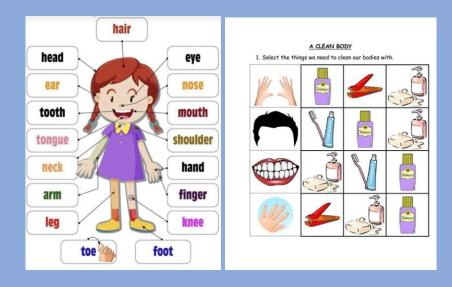
c) **Shape**- Make a Grapes Impression using any "CIRCLE" shape object.



AND- Make a Rainbow using "SEMI-CIRCLE" shape pattern sheets.



d) Body Parts- Make the child learn the body parts and paste the cutouts of the items we use for the cleanliness of our body parts. (soap, oil, toothpaste, shampoo, towel, etc.)



e) Sense Organs- Make one sheet by pasting cut-outs of the objects related to the "Sense Organs" (any object) Sample given below: -



f) Segregation of Waste - Paste the pictures of the objects on the Dustbin, segregating the "WET and DRY" waste



g) Concept-

• "BIG AND SMALL"

Draw and colour one big and one small circle on a sheet, using any object available at home (bowl, plate, bangles etc.)



• "TALL AND SHORT"

Make a sheet by pasting match sticks/ straws/wool/popsicle sticks/bamboo sticks etc., showing the concept of tall and short.



h) Do practice of practical life experience of the following:

- i. Pouring water
- ii. Opening the lunch box
- iii. Napkin folding
- iv. How to turn pages of books
- v. How to eat with a spoon
- vi. Hand washing
- vii. Toilet training

- i) Make a Picture Collage of your ward, taken during "SUMMER VACATION" capturing: -
- Spending time with family and grandparents.
- Nature's walk.
- Doing different activities (Holiday Homework Related)
- Helping people.
- Visit to any place, if any.

NOTE:

- Dear parents, you are requested to use only the first 15 pages of the Scrapbook provided to you. Kindly adhere to this request.
- Kindly cover and decorate the scrapbook and submit it on 10th July 2024.

