





Please take note of the following instructions with regard to the Holiday Practice Work.



• All the written work for English, Hindi and Math's has to be done in the 3 in 1 notebook.



- All the Art and Craft work to be done in the plain A4 sheet or in drawing sheet.
- · Sample pictures are shared for your reference. Originality is encouraged.

English - Rewrite the words done in Unit 1 & 2 (two times each).

Hindi- Write वर्णमाला 'का' से 'हा' (two times). Revise two and three letter

words done in the class and write it once in the notebook.

Math- Write Counting 101to150 twice in the notebook and ten double digit addition sums.




Submission date: 9th July, 2025

English Worksheet

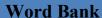
Instructions: Read the sentence and select the correct word from the word bank.

- 1. I walk in the_____.
- 2. We go to the _____.
- 3. I will_____ my dad.
- 4, Do not _____ down.
- 5. The_____ is red.
- 6. I play with the_____.









ball

call

mall


hall

wall


fall








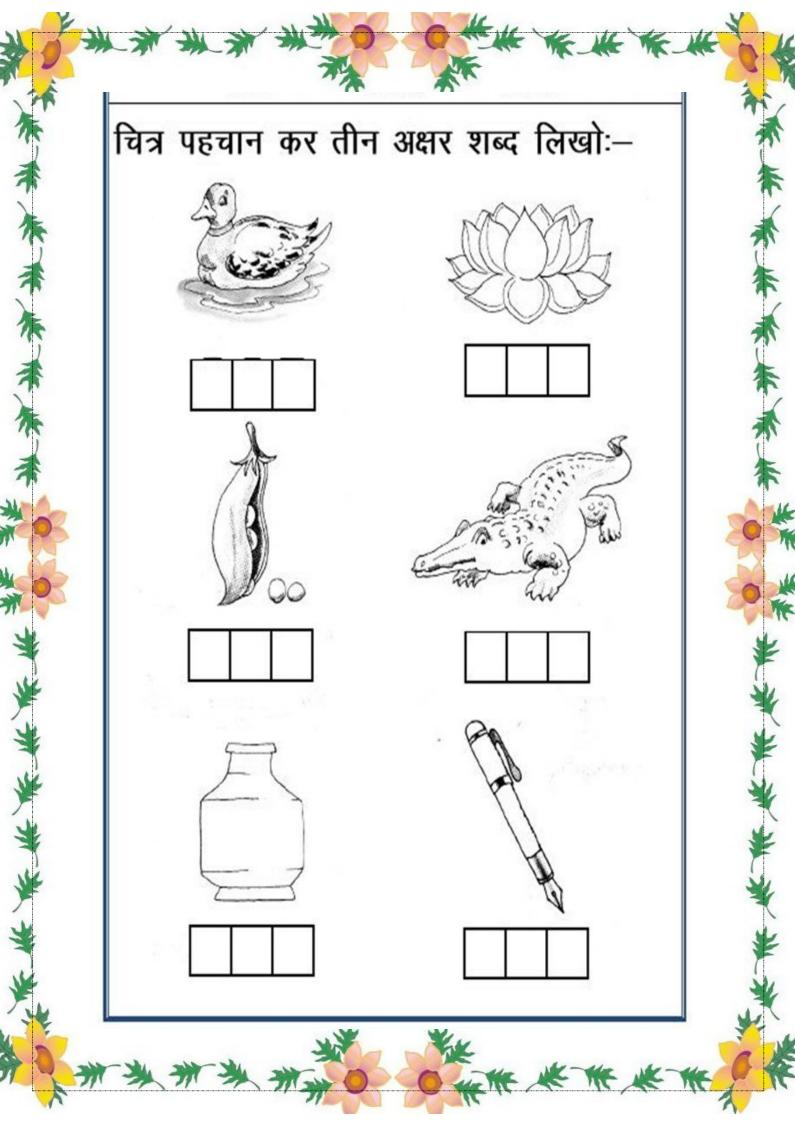
Instructions: Colour the activities that save the Earth



		98	100	
	0	118	120	
113	115	110	112	
104	106	105	107	
117	119	100	102	
116	118	107	109	
101	103	114	116	
101 112 115	114	103	105	
115	117	111	113	

Solve the addition sums and colour balloons <u>yellow</u> that add upto 8 and rest of the balloons with <u>orange</u> colour. Paste the worksheet in your notebook.





वृणो को जोड़कर लिखिए



















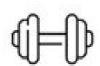











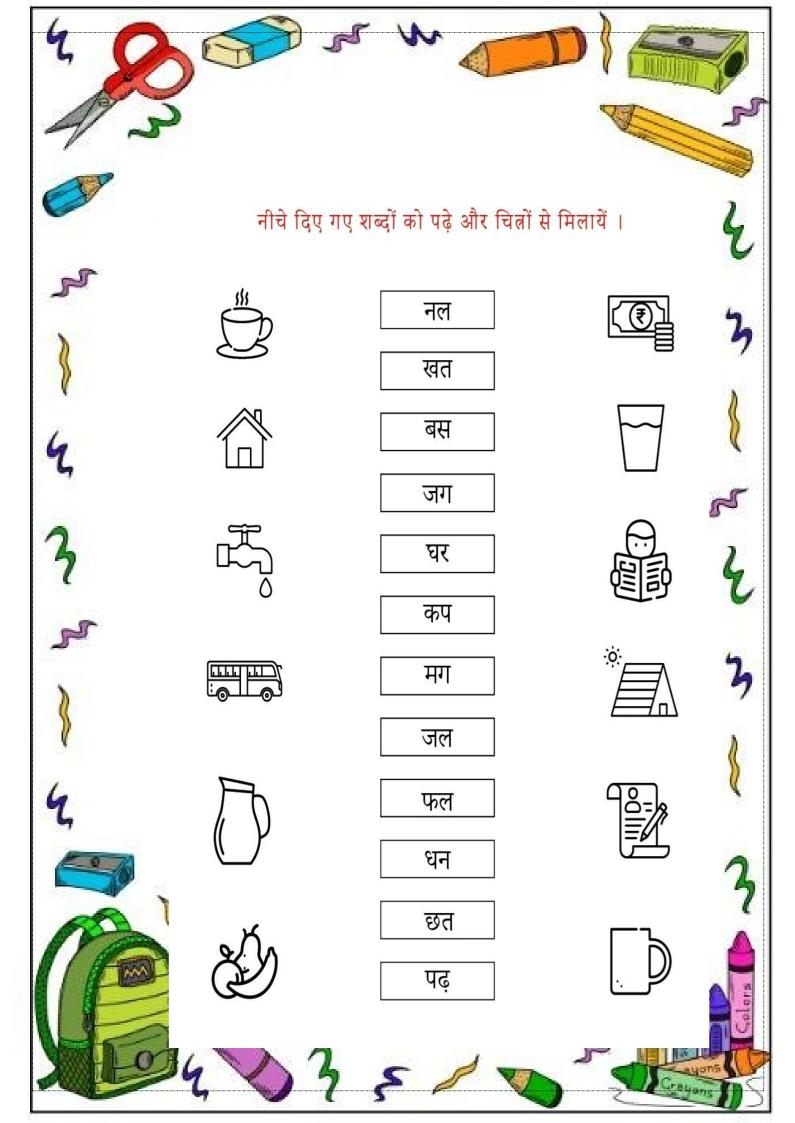












वर्णों को जोड़ कर लिखिए



घ + र





फ + ल





ट + ब

$$=$$





ब + स

$$=$$





ज + ल








र + थ =





य + ज्ञ







व + क







ह + ल





ज + ग





दिए गए अँको के आधार पर शब्द लिखिए और रंग भरिए।

1	2	3	4	5	6	7	8
ज	ह	म	ল	व	ज	म	न










warm Propolitoridans.no.



. Value Education

Activity: My good deeds booklet: Staple four five blank pages together to make a small booklet. Let a child draw a pictures of good things they do each day i.e.:

· Sharing toys

Helping set the table

Watering Plants

Organize your room

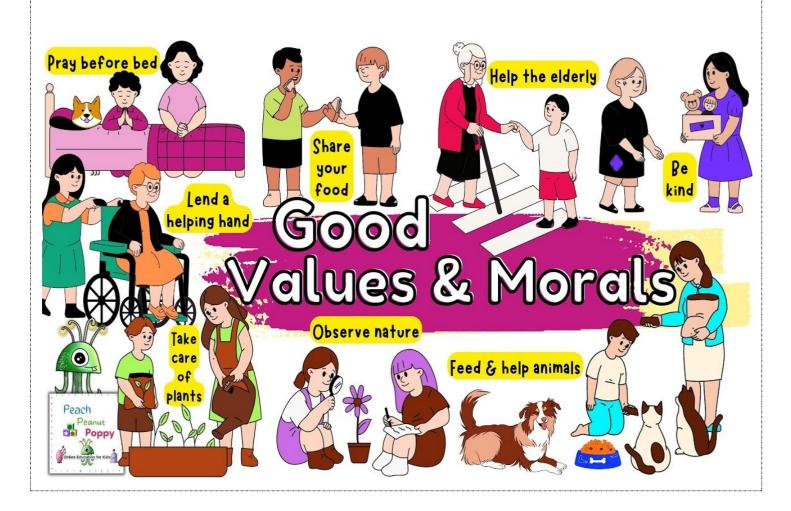
Washing fruits and vegetables

Throwing trash

Keeping water for birds and animals

Helping fold clothes

· Helping an elders





Life skills enable individuals to handle the challenges and demands of daily life effectively thereby helping the child to become confident and independent in life. These are not only practical but also essential for personal growth, social interactions, and success in life. Encourage your ward to do the following activities:



Fold your clothes

Tie your shoelaces





Dress and undress yourself

Make your bed



Tidy your room and toys



Arrange your books



Art Integrated Activities -

A. Holiday Homework time is to create a masterpiece! Let's get messy and creative with thumb painting! Use crayons, paints, and paper to bring your imagination to life. Draw any ten things using thumb painting on a drawing sheet. Happy painting!



B. Vegetable painting - Make any one painting with vegetable as per the samples given below, on plain A4 sheet







C. Paper folding (circle craft) – Make any one paper folding craft with circles as per the samples given below, on plain A4 sheet.







Hand/finger/stick puppet- make two puppets by using any of these techniques and prepare for show and tell activity with these to be conducted after vacation.







Let's explore our senses

Let's have fun exploring the five senses. Go for a nature walk in the near by park and click pictures while you see, touch, taste, smell and hear the living things in a park.













Dear Parents,

Kindly help your child create a neat, creative, and Eco-friendly **PORTFOLIO** folder to compile their holiday homework, art-integrated work, and worksheets.

Please follow these guidelines:

- Decorate the folder cover using reused or recycled materials—like old papers, magazine cuttings, fabric scraps, laces etc.
- Avoid plastic and handmade paper to promote the 3 R's-Reuse, Reduce, and Recycle
- The COVER PAGE of the folder should include
- 1. Child's name
- 2. Title: MY PORTFOLIO
- The first page of the folder should carry the details-All About Me (A Sample attached)
- Throughout the year, we will be adding samples of your child's work that reflect his/her learning and growth to this folder.

Let this be a fun and meaningful activity that blends creativity with care for the environment!



